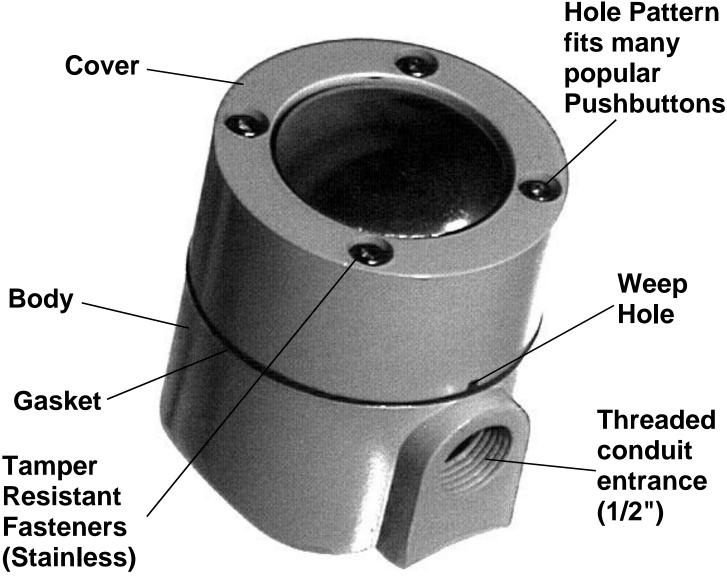
Pedestrian Pushbuttons



1-3. Button/Switch

S00,T00=None (Body only,no cvr, no sw)

Sxx=3" Rnd Covers

Txx=3"x4.5" Rect Covers

4-6. Body

B00,Q00=None (Cover only)

Bxx=For 3" Round Covers

Qxx=For 3"x4.5" Rect Covers

7. Color

Y=Yellow B=Gloss Blk F=Flat Blk

G=Dk Grn L=Light Grn Z=Bronze

X=Special N=None (natural finish)

Pushbutton assemblies do not include signs. Order pushbutton signs by part number. Order with hole grommets if required.

PB	-				-							-				-				_				
Option Category		1	2	3		4	5	6	7	8	9		10	11	12		13	14	15		16	17	18	19

Configurations: Button/Switch

Description:


Heavy duty momentary long life switch with plastic button and rubber cap to protect switch from moisture and freezing. Contacts rated up to 36vdc. Screw terminals. Our most popular and economical pushbutton.






Description:


Light force actuated (2.5 oz) miniature snap action long life switch rated at 10a, 250vac. Mounting with plastic actuator isolates switch from opening for excellent moisture resistance High vandal resistance. Wire pigtails.





Description:

Same switch as S02 above except mounted behind protective rubber membrane to provide freeze protection (Membrane is replaced easily).





Description:

Standard force actuated (10 oz.) full size long life snap action switch rated at 15a, 250vac. Mounting with brass actuator isolates switch from opening for excellent moisture resistance. High vandal resistance. Screw terminals.





S04

Configurations: Button/Switch

Description:

Positive tactile feedback (4lbf) button with 10a, 28vdc/115vac rating. High moisture resistance with contact area sealed at case and terminals. Wire pigtails. Red plastic button.





S07

Description: (Small ADA)

1 1/4" Diameter aluminum actuator button. Standard force actuated (10 oz.) full size snap action long life switch rated at 15a, 250vac. High vandal resistance. Screw terminals.





Now Available!

Standoff kit for mounting two 9"x12" or 9x15" PB assemblies to a 4" pole.
Order #7592 kit.



Fits all of our 9x12, 9x15 pushbutton assemblies!



Configurations: 2" Button/Switch

Description: (Large ADA)

2" Die cast aluminum button. Heavy duty long life momentary switch. Contacts rated up to 36vdc. Screw terminals. Our most popular and economical 2" pushbutton.

Description: (Large ADA)

2" Die cast aluminum button. Standard force actuated (10 oz.) full size snap action long life switch rated at 15a, 250vac.



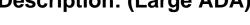






Description: (Large ADA)

2" Die cast aluminum button. Industrial control switch (oiltight) with 10a.600vac rating. Supplied with one NO pole. May be optionally supplied with two poles (either NO or NC).








Description: (Large ADA)

2.25" Chrome plated buttonBlack cover with shieldGold Plated N.O. Momentary ContactsRubber Gasket





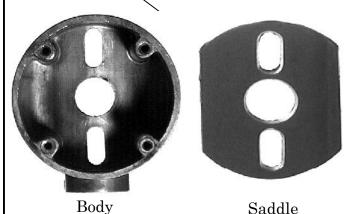
T01

Configurations: Pushbutton Bodies

3" Round Bodies (8 models)

The curved back body fits poles 2" and larger. Optional features: Bottom 1/2" threaded hole, 1/2" threaded back, saddle for flat surface mounting.


Model B-	01	02	03	04	05	06	07	08
1/2" bott hole		X		X		X		X
Saddle			X	X			X	X
1/2" back hole					X	X	X	X



Custom Size Frames (24 models)

Note: Model B10/B30/B50 are Post Top Mount. All others are side of pole mount.


5X7	9X12	9x15	Pole	5X7	9X12	9x15	Pole
Sign	Sign	Sign	OD	Sign	Sign	Sign	OD
B10	B30	B50	2.5"	B14	B34	B54	8.5"
B11	B31	B51	4.5"	B15	B35	B55	10.5"
B12	B32	B52	5.5"	B16	B36	B56	11.5"
B13	B33	B53	6.5"	B17	B37	B57	12.5"




Flat Back/Adjustable Frame (12 models)

Available with cable guide in back (shown) or with bottom 1/2" threaded conduit entrance (the back is completely flat with a cable entrance hole but no cable guide). Two optional mounting staves convert these items to adjustable frames. (Model B22 is shown.)

5X7	9x12	9x15	Rear	Bottom	With
Sign	Sign	Sign	cable	1/2"	staves
			guide	hole	
B20	B40	B60	X		
B21	B41	B61		X	
B22	B42	B62	X		X
B23	B43	B63		X	X






Configurations: Pushbutton Bodies



Integral Cast Sign (8 models)

ADA compliant pushbutton on a single piece frame casting with or without integrally cast sign face. These models are sold in natural aluminum color with outline black painted raised sign face image. There is a 1/2" threaded conduit inlet on the bottom and another in the back. The blank face unit will accommodate standard 5"x7.75" pushbutton signs. Models are available for 3" round covers and 3"x4.5" rectangular covers.









90

91

92

93

Cast Sign	Round cover	Rect cover			
Models	model	model			
Blank face	B90	Q 90			
Left arrow	B91	Q91			
Right arrow	B92	Q92			
L/R arrow	B93	Q93			



Q02





Pushbutton Signs

.063 Alu	minum,	, EG Sheeti	ing, Blac	ck Lette	ring		1 PUSH PUSH
Style	Arrow	5X7	9X	12	9X	[15]	BUTTON BUTTON
		(5"x7.75")					FOR FOR
		4 Hole	2 Hole	4 Hole	2 Hole	4 Hole	GREEN WALK
1	None	1021		5505			
2	None	1024	891	6210			SIGNAL
A	DA	4129	5791	5506			
	R	4130	5346	5549			A BUCH B
	L	4131	5345	5550			PUSH TO CROSS
	None	7440		7439			FOR STREET
В	R	1023		5507			PUSH BUTTON
	L	1022		5508			WAIT FOR
\mathbf{C}	R	1026		5512			GREEN LIGHT
	L	1025		5513			SO
D	R	1028		5517			
	L	1027		5518			C TO CROSS D TO CROSS
Е	DA	4123		5509			
	R	4124		5510			STREET - STREET
	L	4125		5511			PUSH BUTTON PUSH BUTTON
F	DA	4126		5514			WAIT FOR WAIT FOR
	R	4127		5515			WALK SIGNAL GREEN SIGNAL
	L	4128		5516			©
G	DA	7402	7273	7405			
	R	7403	7274	7406			F F
	L	7404	7275	7407			
H	DA		6613	3705	6614	3708	
Black/	R		6617	3704	6618	3707	
Orang	L		6619	3703	6616	3706	
						G	START CROSSING Watch For Vehicles DON'T START Finish Crossing If Started TO CROSS PUSH BUTTON START CROSSING Watch For Vehicles DON'T START Finish Crossing If Started To Finish Crossing If Started TO CROSS PUSH BUTTON