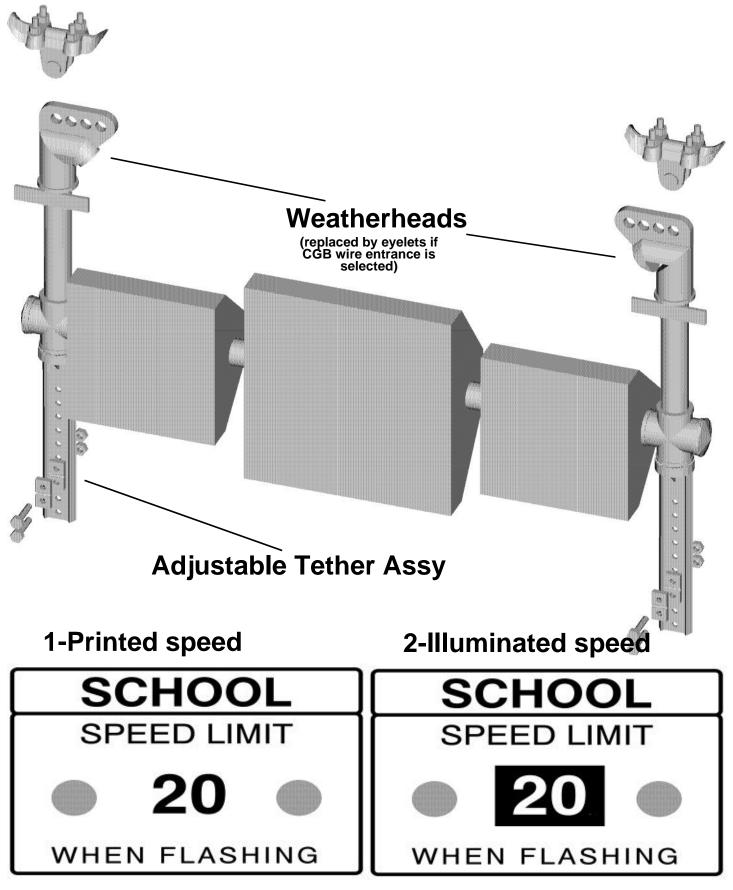
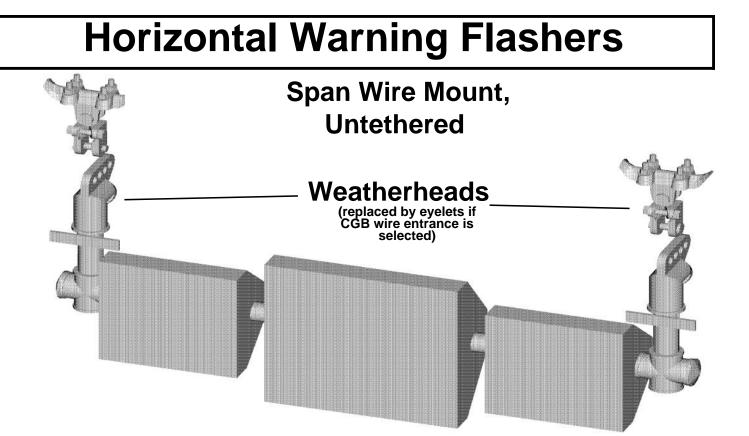
# **Horizontal Warning Flashers**

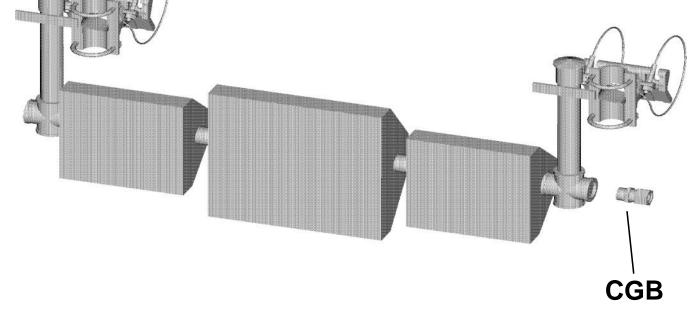


1-800-345-6329



# **Mast Arm Mount**

(Adjustment for mast arm up to  $15^{\circ}$  from horizontal)



# **Options:**

# **Traffic Parts, Inc.**

# **Configuration**

## 1. Sign

1=Printed/EG A=Printed/FYG on HI 2=Illum/EG B=Illum/FYG on HI

# 2. Speed Limit

1=15 2=20

X=Special Incand, Specify MPH Y=Special,LED,120vac,Spec MPH Z=Special,LED,12vdc,Spec MPH

## 3. Mounting hardware

A=Span wire, Tethered

B=Span wire, Un-tethered

#### Mast arm (EZ bracket clamp kits):

1=29" Strap	7=62" Cable
2=36" Strap	8=84" Cable
3=42" Strap	9=98" Cable
4=48" Strap	0=120" Cable
5=56" Strap	

## 4. Wire entrance

C=1" CGB

H=Through the hardware

Notes:

- a. With CGB option, the weatherheads on the span wire mounts are replaced with eyelets.
- b. With the 'through the hardware'

### Assemblies feature:

36" x 48" x .080" Aluminum Sign

EG or FYG on HI Reflective Sheeting

All aluminum hardware (painting optional)

8" aluminum beacons (yellow face)

12" aluminum illuminated speed limit face

option, the wire is routed through the weatherheads on the span wire mounts and through the EZ bracket clamp kit/gussetted tube on the Mast arm mount.

# 5. Signal Housing Color

Y=Yellow B=Black G=Dark Green X=Special C=Yellow Body, Blk Door, Blk Visor V=Blk Body, Yellow Door, Blk Visor

### 6. Signal Visors

T=Tunnel C=Cap N=None

### 7. Paint Items

1=All mounting Hardware (except span wire hangers/EZ brac clamp kits)
2=All Mounting Hardware
N=None (natural finish) X=Special

## 8. Paint Color

Y=Yellow B=Gloss Blk F=Flat Blk G=Dk Grn L=Light Grn Z=Bronze X=Special N=None (natural finish)

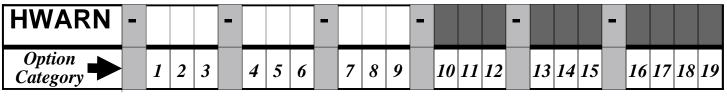
# 9. Flashing Beacons

0=LED Ready

	Incand	LED, 120vac	LED, 12vdc
Yel	Y	1	3
Red	R	2	4

Assemblies do not include (order separately):

Flasher cabinet Lamp High Intensity/Fluorescent Reflective Sheeting available upon request



1-800-345-6329

© Traffic Parts, Inc.